



One Workflow, Multiple Viruses

Solutions developed to simplify, accelerate and customize your PCR-based SARS-CoV-2 research and epidemiology

How can we continue confronting the challenges of SARS-CoV-2 and the COVID-19 pandemic?

According to some recent reports^{1,2}, the virus is expected to evolve further and we expect cases to rise in the fall and winter. This warrants the need for testing methods to compensate for current and emerging SARS-CoV-2 mutations, helping provide continued confidence in results now and into the future. Moreover, with increasing overlap in symptoms between the predominant SARS-CoV-2 variants and Influenza or Respiratory Syncytial Virus (RSV), the research challenge will be to confidently discriminate between the different co-circulating viruses.

Why partner with us?





High speed and throughput

- Time to result <1 hour
- Automation on your platform of choice*
- Process up to 250,000 samples a day (when working 24/7 and pooling, and using automated liquid handlers)



Simplicity

- Three-step end-to-end liquidbased workflow
- No separate RNA extraction step
- Compatibility with most cyclers and all non-fixation transport media



Cost-efficiency

- No specific equipment
- and software or personnel training
- High savings on plastics –
 less to buy and less to waste
- Affordable running cost per sample



Customization capabilities

- detection (assay design using 6 targets within 4 genomic regions)
- Easy detection of Influenza

 A, B, RSV A/B and SARSCoV-2 in one reaction
- Compatibility with swabs, saliva (incl. Lolli-PCR-Test) and gargle samples



High assay performance

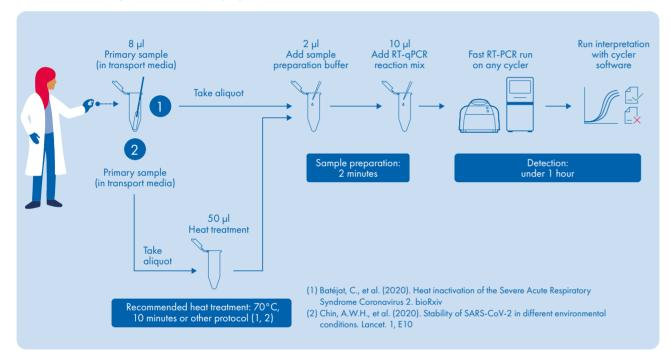
- Analytical sensitivity down to 8 copies/reaction
- Significantly reduced experiment repetition due to RNA protection and the unique liquid-based workflow
- High specificity for SARS-CoV-2 detection (does not detect SARS-CoV-1 or other Sarbecovirus species)

One Workflow, Multiple Viruses 10/2022 One Workflow, Multiple Viruses 10/2022

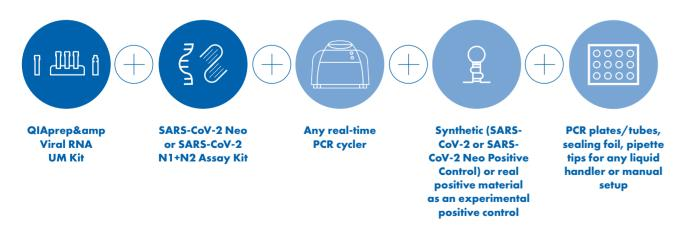
Accelerate your SARS-CoV-2 RNA detection with the QIAprep&® Viral RNA UM Kit

The QIAprep& Viral RNA UM Kit combines a unique liquid-based sample preparation step completed in two minutes with a one-step RT-qPCR in a single end-to-end procedure to deliver results in under one hour.

Follow a simple three-step protocol



All you need for SARS-CoV-2 viral RNA detection are:



Future-proof your SARS-CoV-2 detection

Since the beginning of the pandemic, more than 20 SARS-CoV-2 variants have been identified worldwide. For the Omicron lineage itself, five variants have been reported. The more recent BA.4 and BA.5 variants have shown global spread by mid-2022, and further mutation of the virus is more likely.³

The high mutation rate of the virus is a challenge for current testing methods.

According to a recent publication by Jüni et al (2022)⁴, while 81% of Deltapositive samples could be identified with

rapid antigen tests, only 37.1% of Omicron-positive samples could be successfully detected with the same method. As mutation rates increase, rapid antigen tests may become less specific.

PCR detection, which is the gold standard, might also be error-prone:

- S-gene dropout
 Many assays targeting the S gene failed Omicron detection⁵
- Risk of false positives
 Charité E-gene assay is not specific for SARS-CoV-2 and detects all Sarbecovirus species⁶
- Reduced sensitivity
 Charité RdRp Assay (2020) shows reduced sensitivity⁷

Confidence in results now and into the future - SARS-CoV-2 Neo Assay Kit

SARS-CoV-2 Neo Assay is a robust design of primers and probes for real-time RT-PCR detection of SARS-CoV-2 and its future variants with maximum specificity and minimum risk of dropouts. This means you only need to rely on a single assay for all future SARS-CoV-2 detections.

Features and benefits include:

High mutational tolerance

A unique combination of six targets across four genomic regions (ORF1a, ORF1b, ORF3a, ORF7a and N1 and N2 genes) ensures long-term reliable SARS-CoV-2 detection irrespective of the variant.



SARS-CoV-2 genome

One Workflow, Multiple Viruses 10/2022 One Workflow, Multiple Viruses 10/2022

High specificity

Tests against the entire NCBI database and in the laboratory on a respiratory pathogen panel showed that only SARS-CoV-2 was detected.

High compatibility

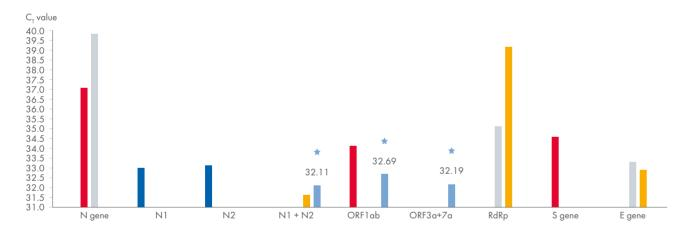
- With nasopharyngeal and oropharyngeal swabs, lolly (lollipop swab), gargle and saliva
- With cyclers having FAM, ROX and Cy5 detection channels
- With samples collected in all non-fixation transport media
- With wastewater samples*

Ease and convenience

- Ready-to-use assay mix (all-in-one tube)
- Can be used in combination with the QIAprep& Viral RNA UM Kit chemistry

Superior performance

Shows a very good sensitivity indicated by early C_t values



- Luna® SARS-CoV-2 RT-qPCR Multiplex Assay Kit (NEB)
- TaqPath[™] 1-Step Multiplex Master Mix + TaqMan[™] Gene Expression Assays (Thermo Fisher)
- TIB MOLBIOL Modular DX (LDT) + qPCR Master Mix (2x)

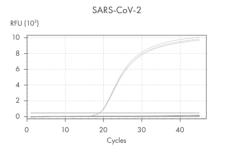
6

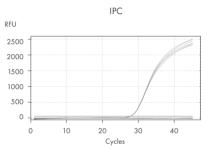
- QIAprep&™ Viral RNA UM Kit + CDC N1&N2 + Charité RdRp & E gene
- QIAprep&[™] Viral RNA UM Kit + SARS-CoV-2 Neo assay

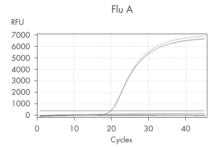
Expand your SARS-CoV-2 research to other respiratory viruses

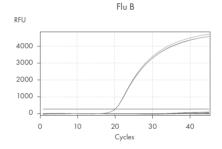
A highly specific and sensitive multitarget detection assay has been developed to provide confidence in differentiating between multiple respiratory viruses this flu season. In a single real-time PCR reaction using your current lab equipment, the multiplex assay can detect and discriminate between Influenza A, Influenza B, RSV A/B and SARS-CoV-2 in under one hour – all while maintaining the workflow simplicity and research costs.

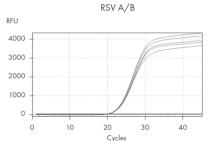
Reliable detection of four respiratory viruses in one reaction. Negative patient samples (OPS-NaCl 0.9%) were spiked in with viral cultures, SARS-CoV-2 (CDC), Flu A and B (CDC), RSV A/B (QIAGEN) and an in-process control (CDC).

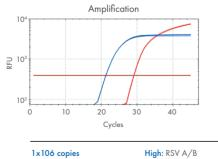




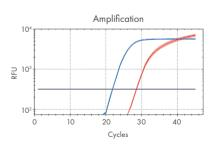






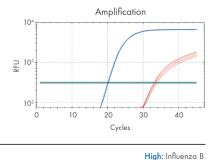


1x103 copies



High: Influenza A

Low: SARS-CoV-2



Low: Influenza A

Reliable detection of low abundant targets in presence of high abundant targets in samples containing two viruses.

In vitro transcribed (IVT) RNA containing viral sequences diluted in NaCl 0.9% to assess co-infection.

Low: SARS-CoV-2

One Workflow, Multiple Viruses 10/2022 One Workflow, Multiple Viruses 10/2022

 $^{^{\}star}$ For testing of wastewater samples, we recommend using QuantiNova Pathogen + IC Kit (Cat. No. 208654)

All you need for SARS-CoV-2 detection and simultaneous detection of the seasonal respiratory viruses are:



QIAprep& Viral RNA UM Kit SARS-CoV-2 N1+N2 Assay Kit Multitarget detection assay for respiratory viruses

SARS-CoV-2, Flu A, Flu B, RSV A/B (in-process control included) Any real-time PCR cycler

PCR plates/tubes, sealing foil, pipette tips for any liquid handler or manual setup

References

- 1. https://www.hsph.harvard.edu/news/hsph-in-the-news/the-latest-on-the-coronavirus/
- 2. https://www.ecdc.europa.eu/en/covid-19/situation-updates
- 3. Cao, Y., Yisimayi, A., Jian, F. et al. BA.2.12.1, BA.4 and BA.5 escape antibodies elicited by Omicron infection. Nature 608, 593-602 (2022)
- $4. \ https://covid 19-science table. ca/wp-content/uploads/2022/02/Use-of-Rapid-Antigen-Tests-during-the-Omicron-Wave_published_20220211.pdf$
- $5. \ www.fda.gov/medical-devices/coronavirus-covid-19-and-medical-devices/sars-cov-2-viral-mutations-impact-covid-19-tests\#omicronal-medical-devices/sars-cov-2-viral-mutations-impact-covid-19-tests#omicronal-medical-devices/sars-cov-2-viral-mutations-impact-covid-19-tests#omicronal-medical-devices/sars-cov-2-viral-mutations-impact-covid-19-tests#omicronal-medical-devices/sars-cov-2-viral-mutations-impact-covid-19-tests#omicronal-medical-devices/sars-cov-2-viral-mutations-impact-covid-19-tests#omicronal-medical-devices/sars-cov-2-viral-mutations-impact-covid-19-tests#omicronal-medical-devices/sars-cov-2-viral-mutations-impact-covid-19-tests#omicronal-medical-devices/sars-cov-2-viral-mutations-impact-covid-19-tests#omicronal-medical-devices/sars-cov-2-viral-mutations-impact-covid-19-tests#omicronal-medical-devices/sars-cov-2-viral-mutations-impact-covid-19-tests#omicronal-medical-devices/sars-cov-2-viral-mutations-impact-covid-19-tests#omicronal-medical-devices/sars-cov-2-viral-mutations-impact-covid-19-tests#omicronal-medical-devices/sars-cov-2-viral-mutations-impact-covid-19-tests#omicronal-medical-devices/sars-cov-2-viral-mutations-impact-covid-19-tests#omicronal-medical-devices/sars-cov-2-viral-mutations-impact-covid-19-tests#omicronal-medical-devices/sars-cov-2-viral-mutations-impact-cov-2-viral-mutations-impact-cov-2-viral-mutations-impact-cov-2-viral-mutations-impact-cov-2-viral-mutations-impact-cov-2-viral-mutations-impact-cov-2-viral-mutations-impact-cov-2-viral-mutations-impact-cov-2-viral-mutations-impact-cov-2-viral-mutations-impact-cov-2-viral-mutations-impact-cov-2-viral-mutations-impact-cov-2-viral-mutations-impact-cov-2-viral-mutations-impact-cov-2-viral-mutations-impact-cov-2-viral-mutations-impact-cov-2-viral-mutations-impact-cov-2-viral-mutations-impact-cov-2-viral-mutations-impact-cov-2-viral-mutations-impact-cov-2-viral-mutations-impact-cov-2-viral-mutations-impact-cov-2-viral-mutations-impact-cov-2-viral-mutations-impact-cov-2-viral-mutations-impact-cov-2-viral-mutations-impact-cov-2-viral$
- 6. Corman, V. M. et al. (2020). Detection of 2019 novel coronavirus (2019-nCoV) by real-time RT-PCR. Euro Surveill. 25(3), 2000045
- 7. Muenchhoff, M. et al. (2020). Multicentre comparison of quantitative PCR-based assays to detect SARS-CoV-2, Germany, Euro Surveill. 25(24), 2001057



To order the QIAprep& Viral RNA UM Kit, visit: www.qiagen.com/qiaprepamp-viral-rna-um-kit



To order the SARS-CoV-2 N1+N2 Assay Kit, visit: www.qiagen.com/sars-cov-2-n1n2-assay-kit To order the SARS-CoV-2 Neo Assay Kit, visit: www.qiagen.com/sars-cov-2-neo-assay



To order the multitarget detection assay for respiratory viruses, visit our partner biomers.net: www.biomers.net/products/Catalog_Products/Multitarget_Assay_QIAGEN

Trademarks: QIAGEN®, Sample to Insight®, QIAgility®, QIAprep&®, QIAsymphony® (QIAGEN Group). Registered names, trademarks, etc. used in this document, even when not specifically marked as such, may still be protected by law.

QPRO-999033 1129744 10/2022 © 2022 QIAGEN, all rights reserved.

Ordering
Technical Support
Website

www.qiagen.com/shop www.support.qiagen.com www.qiagen.com